


30CPQ150

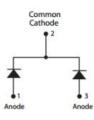
Technical Data Data Sheet N0681, Rev. C

RoHS 🗭

30CPQ150 SCHOTTKY RECTIFIER



Circuit Diagram



Features

- 175 °C T_J operation
- Low forward voltage drop
- High purity, high temperature epoxy encapsulation for enhanced mechanical strength and moisture resistance
- High frequency operation
- Guard ring for enhanced ruggedness and long term reliability
- Terminals finish: Tin Lead-free plated
- This is a Pb Free Device
- All SMC parts are traceable to the wafer lot
- Additional testing can be offered upon request

Applications

- Switching power supply
- Converters
- Free-Wheeling diodes
- Reverse battery protection
- Center tap configuration

Maximum Ratings(Tc=25 °C unless otherwise specified)

Characteristics	Symbol	Condition	Max.	Units
Peak Repetitive Reverse Voltage Working Peak Reverse Voltage DC Blocking Voltage	V _{RRM} V _{RWM} V _R	-	150	V
Average Rectified Forward Current	I _{F (AV)}	50% duty cycle @Tc=135°C, rectangular wave form	15(Per Leg) 30(Per Device)	A
Peak One Cycle Non-Repetitive Surge Current(Per Leg)	I _{FSM}	8.3ms, Half Sine pulse	408	A

Electrical Characteristics:

Characteristics	Symbol	Condition	Тур.	Max.	Units
Forward Voltage Drop	V _{F1}	@ 15A, Pulse, T _J = 25 °C	0.81	1.00	V
(Per Leg)*	V _{F2}	@ 15A, Pulse, T」 = 125 °C	0.68	0.78	V
Reverse Current (Per Leg)*	I _{R1}	$@V_R = rated V_R$ T _J = 25 °C	0.0005	0.1	mA
	I _{R2}	@V _R = rated V _R T _J = 125 °C	0.1	15	mA
Junction Capacitance(Per Leg)	Ст	@V _R = 5V, T _C = 25 °C f _{SIG} = 1MHz	490	760	pF
Voltage Rate of Change	dv/dt	-	-	10,000	V/μs

* Pulse width < 300 $\mu s, \ duty \ cycle < 2\%$

- China Germany Korea Singapore United States
 - http://www.smc-diodes.com sales@ smc-diodes.com -



Technical Data Data Sheet N0681, Rev. C

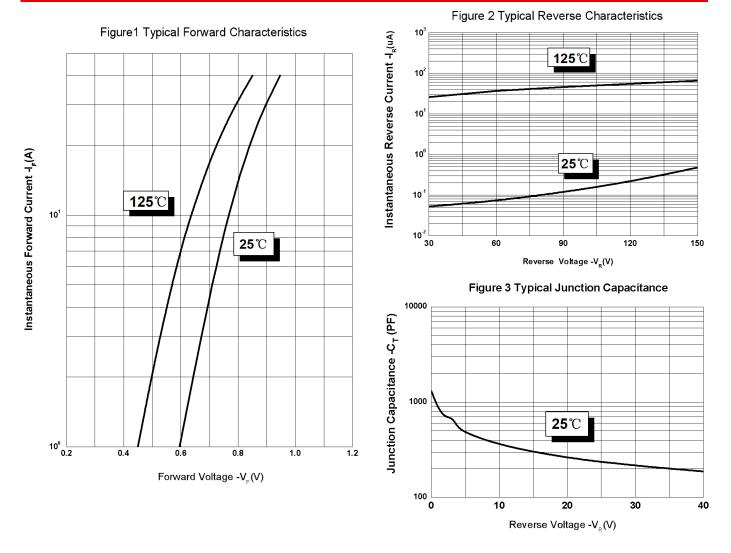
30CPQ150

RoHS 🗭

Thermal-Mechanical Specifications:

Characteristics	Symbol	Condition	Specification	Units
Junction Temperature	TJ	-	-55 to +175	°C
Storage Temperature	T _{stg}	-	-55 to +175	°C
Typical Thermal Resistance Junction to Case(per leg)	$R_{ ext{ heta}JC}$	DC operation	1.1	°C/W
Typical Thermal Resistance, case to Heat Sink	$R_{ hetacs}$	Mounting surface, smooth and greased	0.24	°C/W
Approximate Weight	wt	-	6.28	g
Case Style	TO-247AD			

Ratings and Characteristics Curves



China - Germany - Korea - Singapore - United States http://www.smc-diodes.com - sales@ smc-diodes.com -

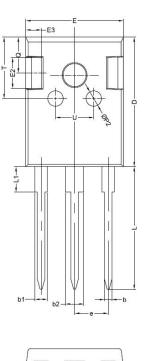


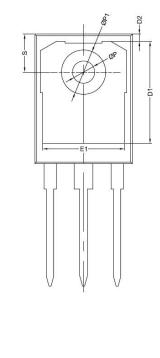
Data Sheet N0681, Rev. C

30CPQ150

RoHS 🗭

Mechanical Dimensions TO-247AD





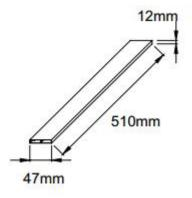
SYMPOL	Millimeters				
SYMBOL	MIN.	TYP.	MAX.		
А	4.80	5.00	5.20		
A1	2.20	2.41	2.61		
A2	1.90	2.00	2.10		
b	1.10	1.20	1.40		
b1	1.80	2.00	2.20		
b2	2.80	3.00	3.20		
С	0.50	0.60	0.75		
D	20.30	21.00	21.20		
D1		16.55			
D2		1.20			
E	15.45	15.80	16.00		
E1		13.30			
E2		5.00			
E3		2.50			
е		5.44			
L	19.42	19.92	20.70		
L1		4.13			
Р	3.50	3.60	3.70		
P1	7.1		7.40		
P2		2.50			
Q		5.80			
Q S	6.05	6.15	6.25		
Т		10.00			
U		6.20			

Ordering Information:

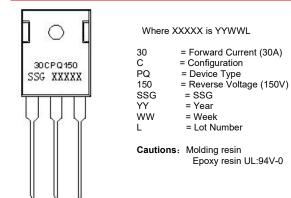
A1-

Device	Package	Shipping	
30CPQ150	TO-247AD(Pb-Free)	25pcs / tube	





Marking Diagram



- China Germany Korea Singapore United States
 bttp://www.sma.diodes.com _ sales@ sma.diodes.com _
 - http://www.smc-diodes.com sales@ smc-diodes.com •



Technical Data Data Sheet N0681, Rev. C

30CPQ150



DISCLAIMER:

1- The information given herein, including the specifications and dimensions, is subject to change without prior notice to improve product characteristics. Before ordering, purchasers are advised to contact the SMC Diode Solutions sales department for the latest version of the datasheet(s).

2- In cases where extremely high reliability is required (such as use in nuclear power control, aerospace and aviation, traffic equipment, medical equipment, and safety equipment), safety should be ensured by using semiconductor devices that feature assured safety or by means of users' fail-safe precautions or other arrangement.

3- In no event shall SMC Diode Solutions be liable for any damages that may result from an accident or any other cause during operation of the user's units according to the datasheet(s). SMC Diode Solution assumes no responsibility for any intellectual property claims or any other problems that may result from applications of information, products or circuits described in the datasheets.
 4- In no event shall SMC Diode Solutions be liable for any failure in a semiconductor device or any secondary damage resulting from use

4- If no event shall SMC blode Solutions be hable for any failure in a semiconductor device of any secondary damage resulting from use at a value exceeding the absolute maximum rating.

5- No license is granted by the datasheet(s) under any patents or other rights of any third party or SMC Diode Solutions.

6- The datasheet(s) may not be reproduced or duplicated, in any form, in whole or part, without the expressed written permission of SMC Diode Solutions.

7- The products (technologies) described in the datasheet(s) are not to be provided to any party whose purpose in their application will hinder maintenance of international peace and safety nor are they to be applied to that purpose by their direct purchasers or any third party. When exporting these products (technologies), the necessary procedures are to be taken in accordance with related laws and regulations..

http://www.smc-diodes.com - sales@ smc-diodes.com -